# Research Based Curricula

Sociolinguistics: The Study of Language in Society
Key Stage 4
English Language
Final Reflections +
Uni Skills & Guidance



# Final Reflection





Topic How language shapes and influences us

Objectives

During the reflection you swill:

Gain an awareness of the link between language and society and how they shape each other.

#### Instructions

- 1. Use these ideas to examine all texts and materials in your study or in your leisure time critically, always paying attention not only to what is said or written, but also to the ways in which the content is framed.
- 2. Draw on these observations to improve your own written and spoken communication, bearing in mind that there are many tools at your disposal.
- 3. One practical way of testing your knowledge might be swapping a text you have written with a classmate, and analysing each other's work using everything you learnt in this pack. This should help you identify areas where there is room for improvement.



## University Study Skills Cornell Notes

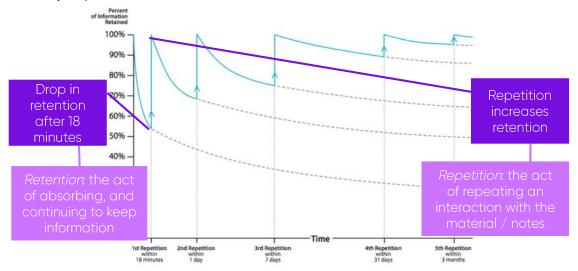




### Why is good note taking important?

If it feels like you forget new information almost as quickly as you hear it, even if you write it down, that's because we tend to lose almost 40% of new information within the first 24 hours of first reading or hearing it.

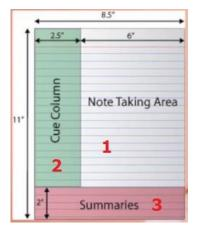
If we take notes effectively, however, we can retain and retrieve almost 100% of the information we receive. Consider this graph on the rate of forgetting with study/repetition:



#### Learning a new system

The Cornell Note System was developed in the 1950s at the University of Cornell in the USA. The system includes interacting with your notes and is suitable for all subjects. There are three steps to the Cornell Note System.

Step 1: Note-Taking



- 1. <u>Create Format</u>: Notes are set up in the Cornell Way. This means creating 3 boxes like the ones on the left. You should put your name, date, and topic at the top of the page.
- 2. Write and Organise: You then take your notes in area on the right side of the page. You should organise these notes by keeping a line or a space between 'chunks' /main ideas of information. You can also use bullet points for lists of information to help organise your notes.



#### Step 2 Note-Making

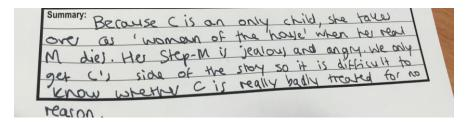
- 1. <u>Revise and Edit Notes</u>: Go back to box 1, the note taking area and spend some time revising and editing. You can do this by: highlighting 'chunks' of information with a number or a colour; circling all key words in a different colour; highlighting main ideas; adding new information in another colour
- 2. <u>Note Key Idea:</u> Go to box 2 on the left hand side of the page and develop some questions about the main ideas in your notes. The questions should be 'high level'. This means they should encourage you to think deeper about the ideas. Example 'high level' questions would be:
- Which is most important / significant reason for...
- To what extent...
- How does the (data / text / ideas) support the viewpoint?
- How do we know that...

Here is an example of step 1 and step 2 for notes on the story of Cinderella:

Questio	ons:	Notes:
How	does c's	· Cinderella is an only skill
	rer die? 1	· Cinderella's dad night spoil her
		· Cinderpla's Skp-mother 11
		realow of her beauty
Why	does C	· Maybe Cinderella becomes the
mak	e the Sep-	mornan of the house
m s	o andins,	
1	0 '	DBUT then the tep-Mother
4 M	hat language	DBUT then the Step-Mother wants that position).
show	is this?	
		& Key pint - & fairy tales teach
Who	at is the	w (moral)
* Chesco	J of 'C'?	M
1200	1 do 1 know?	· Cinderella is wind - Ler Step-M
1 100		is not
	1	
Ic U	is such	· Is there a reason for C to be
15 1	rivity to	badly Be treated?
one	side of	basing the first the same of t
tre	story?	

### Step 3 Note-Interacting

1. <u>Summary</u>: Go to box 3 at the bottom of the page and summarise the main ideas in box 1 and answer the essential questions in box 2.



Give the Cornell Note Taking System a try and see if it works for you!

# University Study Skills Key Instruction Words





These words will often be used when university tutors set you essay questions - it is a good idea to carefully read instruction words before attempting to answer the question.

**Analyse** – When you analyse something you consider it carefully and in detail in order to understand and explain it. To analyse, identify the main parts or ideas of a subject and examine or interpret the connections between them.

**Comment on** – When you comment on a subject or the ideas in a subject, you say something that gives your opinion about it or an explanation for it.

**Compare** – To compare things means to point out the differences or similarities between them. A comparison essay would involve examining qualities/characteristics of a subject and emphasising the similarities and differences.

**Contrast** – When you contrast two subjects you show how they differ when compared with each other. A contrast essay should emphasise striking differences between two elements.

**Compare and contrast** – To write a compare and contrast essay you would examine the similarities and differences of two subjects.

**Criticise** – When you criticise you make judgments about a subject after thinking about it carefully and deeply. Express your judgement with respect to the correctness or merit of the factors under consideration. Give the results of your own analysis and discuss the limitations and contributions of the factors in question. Support your judgement with evidence.

**Define** – When you define something you show, describe, or state clearly what it is and what it is like, you can also say what its limits are. Do not include details but do include what distinguishes it from the other related things, sometimes by giving examples.

**Describe** – To describe in an essay requires you to give a detailed account of characteristics, properties or qualities of a subject.

**Discuss** – To discuss in an essay consider your subject from different points of view. Examine, analyse and present considerations for and against the problem or statement.

# University Study Skills Key Instruction Words



**Evaluate** – When you evaluate in an essay, decide on your subject's significance, value, or quality after carefully studying its good and bad features. Use authoritative (e.g. from established authors or theorists in the field) and, to some extent, personal appraisal of both contributions and limitations of the subject. Similar to assess.

**Illustrate** – If asked to illustrate in an essay, explain the points that you are making clearly by using examples, diagrams, statistics etc.

**Interpret** – In an essay that requires you to interpret, you should translate, solve, give examples, or comment upon the subject and evaluate it in terms of your judgement or reaction. Basically, give an explanation of what your subject means. Similar to **explain**.

**Justify** – When asked to justify a statement in an essay you should provide the reasons and grounds for the conclusions you draw from the statement. Present your evidence in a form that will convince your reader.

**Outline** – Outlining requires that you explain ideas, plans, or theories in a general way, without giving all the details. Organise and systematically describe the main points or general principles. Use essential supplementary material, but omit minor details.

**Prove** – When proving a statement, experiment or theory in an essay, you must confirm or verify it. You are expected to evaluate the material and present experimental evidence and/or logical argument.

**Relate** – To relate two things, you should state or claim the connection or link between them. Show the relationship by emphasising these connections and associations.

**Review** – When you review, critically examine, analyse and comment on the major points of a subject in an organised manner

## University Guidance





## **Exploring Careers and Study Options**

- ✓ Find job descriptions, salaries and hours, routes into different careers, and more at <a href="https://www.startprofile.com/">https://www.startprofile.com/</a>
- ✓ Research career and study choices, and see videos of those who have pursued various routes at <a href="http://www.careerpilot.org.uk/">http://www.careerpilot.org.uk/</a>
- ✓ See videos about what it's like to work in different jobs and for different organisations at <a href="https://www.careersbox.co.uk/">https://www.careersbox.co.uk/</a>
- ✓ Find out what different degrees could lead to, how to choose the right course for you, and how to apply for courses and student finance at <a href="https://www.prospects.ac.uk/">https://www.prospects.ac.uk/</a>
- ✓ Explore job descriptions and career options, and contact careers advisers at <a href="https://nationalcareersservice.direct.gov.uk/">https://nationalcareersservice.direct.gov.uk/</a>
- ✓ Discover which subjects and qualifications (not just A levels) lead to different degrees, and what careers these degrees can lead to, at <a href="http://www.russellgroup.ac.uk/media/5457/informed-choices-2016.pdf">http://www.russellgroup.ac.uk/media/5457/informed-choices-2016.pdf</a>

## **Comparing Universities**

- ✓ https://www.whatuni.com/
- √ http://unistats.direct.gov.uk/
- ✓ <a href="https://www.thecompleteuniversityguide.co.uk/">https://www.thecompleteuniversityguide.co.uk/</a>
- ✓ Which? Explorer tool find out your degree options based on your A level and BTEC subjects: <a href="https://university.which.co.uk/">https://university.which.co.uk/</a>

### **UCAS**

- ✓ Key dates and deadlines: <a href="https://university.which.co.uk/advice/ucas-application/ucas-deadlines-key-application-dates">https://university.which.co.uk/advice/ucas-application/ucas-deadlines-key-application-dates</a>
- ✓ Untangle UCAS terminology at <a href="https://www.ucas.com/corporate/about-us/who-we-are/ucas-terms-explained">https://www.ucas.com/corporate/about-us/who-we-are/ucas-terms-explained</a>
- ✓ Get advice on writing a UCAS personal statement at <a href="https://www.ucas.com/ucas/undergraduate/getting-started/when-apply/how-write-ucas-undergraduate-personal-statement">https://www.ucas.com/ucas/undergraduate/getting-started/when-apply/how-write-ucas-undergraduate-personal-statement</a>
- ✓ You can also find a template to help you structure a UCAS statement, at <a href="https://www.ucas.com/sites/default/files/ucas-personal-statement-worksheet.pdf">https://www.ucas.com/sites/default/files/ucas-personal-statement-worksheet.pdf</a>
- ✓ How to survive Clearing: <a href="https://university.which.co.uk/advice/clearing-results-day/the-survivors-quide-to-clearing-clearing-results-day/the-survivors-quide-to-clearing-clearing-results-day/the-survivors-quide-to-clearing-clearing-results-day/the-survivors-quide-to-clearing-clearing-clearing-clearing-clearing-clearing-clearing-clearing-clearing-clearing-clearing-clearing-clearing-clearing-clearing-clearing-clearing-clearing-clearing-clearing-clearing-clearing-clearing-clearing-clearing-clearing-clearing-clearing-clearing-clearing-clearing-clearing-clearing-clearing-clearing-clearing-clearing-clearing-clearing-clearing-clearing-clearing-clearing-clearing-clearing-clearing-clearing-clearing-clearing-clearing-clearing-clearing-clearing-clearing-clearing-clearing-clearing-clearing-clearing-clearing-clearing-clearing-clearing-clearing-clearing-clearing-clearing-clearing-clearing-clearing-clearing-clearing-clearing-clearing-clearing-clearing-clearing-clearing-clearing-clearing-clearing-clearing-clearing-clearing-clearing-clearing-clearing-clearing-clearing-clearing-clearing-clearing-clearing-clearing-clearing-clearing-clearing-clearing-clearing-clearing-clearing-clearing-clearing-clearing-clearing-clearing-clearing-clearing-clearing-clearing-clearing-clearing-clearing-clearing-clearing-clearing-clearing-clearing-clearing-clearing-clearing-clearing-clearing-clearing-clearing-clearing-clearing-clearing-clearing-clearing-clearing-clearing-clearing-clearing-clearing-clearing-clearing-clearing-clearing-clearing-clearing-clearing-clearing-clearing-clearing-clearing-clearing-clearing-clearing-clearing-clearing-clearing-clearing-clearing-clearing-clearing-clearing-clearing-clearing-clearing-clearing-clearing-clearing-clearing-clearing-clearing-clearing-clearing-clearing-clearing-clearing-clearing-clearing-clearing-clearing-clearing-clearing-clearing-clearing-clearing-clearing-clearing-clearing-clearing-clearing-clearing-clearing-clearing-clearing-clearing-clearing-clearing-clearing-clearing-clearing-clearing-

## Subject Guidance



### Sociolinguistics at University



- ✓ Sociolinguists investigate the relationship between language and society and how they influence each other.
- ✓ Sociolinguists need to have great attention to detail, the ability to think critically and not take anything for granted, and they must love language.
- ✓ Sociolinguists are interested in how people speak differently in varying social contexts, and how they may also use specific functions of language to convey social meaning or aspects of our identity.
- ✓ You can find out more about different courses and entry requirements by exploring the UCAS section covering language-related studies:: <a href="https://www.ucas.com/ucas/subject-guide-list/languages">https://www.ucas.com/ucas/subject-guide-list/languages</a>
- ✓ You can find out more about the different careers by exploring the Prospects website: <a href="https://www.prospects.ac.uk/careers-advice/what-can-i-do-with-my-degree/linguistics">https://www.prospects.ac.uk/careers-advice/what-can-i-do-with-my-degree/linguistics</a>

## A Deeper Look Into English

- ✓ **Listen:** BBC English podcasts <a href="https://www.bbc.co.uk/podcasts?q=english">https://www.bbc.co.uk/podcasts?q=english</a>
- ✓ Watch: Interviews with Remarkable Writers BBC Archives
- ✓ Read: A website produced by students and professors at Cambridge University's Department of English. It is a very good resource for those planning to study English at University. <a href="https://www.english.cam.ac.uk/cambridgeauthors/">https://www.english.cam.ac.uk/cambridgeauthors/</a>
- ✓ Browse: This page provides valuable information about studying English at Lancaster University. <a href="https://www.lancaster.ac.uk/english-literature-and-creative-writing/undergraduate/">https://www.lancaster.ac.uk/english-literature-and-creative-writing/undergraduate/</a>
- ✓ Browse: A collection of free literary resources available on this website created by Oxford University for audiences from sixth form and above. <a href="http://writersinspire.org">http://writersinspire.org</a>



www.researchbasedcurricula.com





www.access-ed.ngo



@\_AccessEd



hello@access-ed.ngo



100 Black Prince Road London, SE1 7SJ



AccessEd is a non-profit company registered in England (#10383890)